

### Series TY-B and TY-FRB Sprinklers Alternate Materials of Construction Stainless Steel, SMO, and Titanium

### General Description

The TYCO Series TY-B and TY-FRB Sprinklers are corrosion resistant sprinklers designed for use in commercial occupancies where corrosive atmospheres may exist. The TY-B with its 5 mm diameter heat sensitive glass bulb is rated standard response, whereas the TY-FRB with its 3 mm diameter heat sensitive glass bulb is rated quick response.

The alternate materials of construction for the TY-B and TY-FRB Sprinklers, that is Stainless Steel, SMO, or Titanium, are utilized to extend the life of a sprinkler beyond that which might be expected of copper alloy sprinklers exposed to corrosive atmospheres. Although corrosion resistant sprinklers have passed the standard corrosion tests of the applicable approval agencies, the testing is not representative of all possible corrosive atmospheres. Consequently, it is recommended that the end user be consulted with respect to the suitability of these alternate materials of construction for any given corrosive environment. The effects of ambient temperature, concentration of chemicals, and gas/chemical velocity, should be considered, as a minimum, along with the corrosive nature of the chemical to which the sprinklers will be exposed.

### **IMPORTANT**

Refer to Technical Data Sheet TFP2300 for warnings pertaining to regulatory and health information.

Always refer to Technical Data Sheet TFP700 for the "INSTALLER WARNING" that provides cautions with respect to handling and installation of sprinkler systems and components. Improper handling and installation can permanently damage a sprinkler system or its components and cause the sprinkler to fail to operate in a fire situation or cause it to operate prematurely.







#### **Upright and Pendent Sprinklers**

The upright and pendent sprinklers are standard coverage spray sprinklers available in either 5.6 or 8.0 K-factor. The recessed version is intended for use in areas with a finished ceiling. The two-piece Style 10 (1/2 in. NPT) or Style 40 (3/4 in. NPT) Recessed Escutcheons provide 1/2 in. (12,7mm) of recessed adjustment or 3/4 in. (19,1 mm) of total adjustment from the flush pendent position. The adjustment provided by the Recessed Escutcheon reduces the accuracy to which the fixed pipe drops to the sprinklers must be cut.

### **Conventional Sprinklers**

The 5.6 or 8.0 K-factor conventional sprinklers are intended to be installed either upright or pendent and, in either position, they produce a spherical water discharge pattern with approximately 50% of the discharge upwards and approximately 50% of the discharge directed downwards.

Conventional sprinklers are generally used with Ordinary and Extra High hazard Class Systems as defined by







the automatic sprinkler system installation rules of the country and authority having jurisdiction. The NATIONAL FIRE PROTECTION ASSOCIATION (NFPA) permits the use of conventional sprinklers (old style sprinklers) where special construction features require a unique water distribution; for fur vaults; or, replacement of similar sprinklers that had been installed prior to 1955.

### **Sidewall Sprinklers**

The horizontal and vertical sidewall sprinklers are designed for installation along a wall or side of a beam and just beneath a smooth ceiling. Sidewall sprinklers are commonly used instead of upright and pendent sprinklers due to aesthetics or building construction considerations, where piping across the ceiling is not desirable.

A recessed version of the horizontal sidewall sprinkler can be achieved by using the Style 10 Recessed Escutcheon.

Page 2 of 16

### NOTICE

The Series TY-B and TY-FRB Sprinklers described herein must be installed and maintained in compliance with this document and with the applicable standards of the NFPA, in addition to the standards of any authorities having jurisdiction. Failure to do so may impair the performance of these devices.

The owner is responsible for maintaining their fire protection system and devices in proper operating condition. Contact the installing contractor or product manufacturer with any questions.

### Sprinkler Identification Number

### TY-B Stainless Steel **Standard Response**

TY8191	Upright 5.6K, 1/2 in. NPT
TY8291	Pendent 5.6K, 1/2 in. NPT
TY9191	Upright 8.0K, 3/4 in. NPT
TY9291	Pendent 8.0K, 3/4 in. NPT
TY8691	C/UP 5.6K, 1/2 in. NPT
TY9691	C/UP 8.0K, 3/4 in. NPT
TY8391	HSW 5.6K, 1/2 in. NPT
TY8491	VSW 5.6K, 1/2 in. NPT

### **TY-FRB Stainless Steel**

### Quick Response

TY8181	Upright 5.6K, 1/2 in. NPT
TY8281	Pendent 5.6K, 1/2 in. NPT
TY9181	Upright 8.0K, 3/4 in. NPT
TY9281	Pendent 8.0K, 3/4 in. NPT
TY8681	C/UP 5.6K, 1/2 in. NPT
TY9681	C/UP 8.0K, 3/4 in. NPT
TY8381	HSW 5.6K, 1/2 in. NPT
TY8481	VSW 5.6K, 1/2 in. NPT

### TY-B SMO

#### **Standard Response**

TY8192	Upright 5.6K, 1/2 in. NPT
TY8292	Pendent 5.6K, 1/2 in. NPT
TY8692	C/UP 5.6K, 1/2 in. NPT
TY8392	HSW 5.6K, 1/2 in. NPT
TY8492	VSW 5.6K, 1/2 in. NPT

#### **TY-FRB SMO**

### **Quick Response**

TY8182	Upright 5.6K, 1/2 in. NPT
TY8282	Pendent 5.6K, 1/2 in. NPT
TY8682	C/UP 5.6K, 1/2 in. NPT
TY8382	
TY8482	VSW 5.6K, 1/2 in. NPT

### TY-B Titanium

#### **Standard Response**

TY8193	Upright 5.6k	(, 1/2 in. NPT
TY8293	Pendent 5.6k	(, 1/2 in. NPT
TY8693	C/UP 5.6k	(, 1/2 in. NPT
TY8393	HSW 5.6k	(, 1/2 in. NPT
TY8493	VSW 5.6k	(, 1/2 in, NPT

### **TY-FRB Titanium**

### **Quick Response**

TY8183	Upright 5.6K, 1/2 in. NP I
TY8283	Pendent 5.6K, 1/2 in. NPT
TY8683	C/UP 5.6K, 1/2 in. NPT
TY8383	HSW 5.6K, 1/2 in. NPT
TY8483	VSW 5.6K, 1/2 in. NPT

### **Technical** Data

### **Approvals**

See Tables A, B, C, and D

### **Maximum Working Pressure** 175 psi (12,1 bar)

### **Temperature Rating**

See Tables A, B, C, and D

### **Physical Characteristics**

#### Stainless Steel

The frame is free machining ANC4A Stainless Steel, per BS 3146 PT 2. The Deflector is Type 316L (UNS 31603) Stainless Steel per ASTM A479/479M or BS EN 10088 WN1.4401/4404. The Compression Screw and Button are Type 316L (UNS 31603) Stainless Steel per ASTM A479/479M or BS EN 10088 WN1.4404. The Sealing Assembly consists of a Disc Spring that is sealed on both its inside and outside faces with a TEFLON Gasket. The Disc Spring is 1/2 Hard Beryllium Nickel (UNS NO3360) Gold Plated per MIL G-45204, Type 3, Class 2. The bulb is glass.

#### SMO

The Frame, Compression Screw, and Button are 254 SMO Duplex Stainless Steel per UNS S31254. The Deflector is High Performance Austenitic Stainless Steel per UNS S31254 or UNS N08926/N08367. The Sealing Assembly consists of a Disc Spring that is sealed on both its inside and outside faces with a TEFLON Gasket. The Disc Spring is 1/2 Hard Beryllium Nickel (UNS NO3360) Gold Plated per MIL G-45204, Type 3, Class 2. The bulb is glass.

### Titanium

The Frame is Titanium, Grade 2 per UNS R50400. The Deflector is Titanium, Grade 2 per ASTM B265-03. The Compression Screw is Titanium, Grade 5 per ASTM B348-03. The Button is Titanium, Grade 2 per ASTM B348. The Sealing Assembly consists of a Disc Spring that is sealed on both its inside and outside faces with a TEFLON Gasket. The Disc Spring is Titanium 6AL/4V Ti per AMS4911J. The bulb is glass.

### **Operation**

The glass bulb contains a fluid which expands when exposed to heat. When the rated temperature is reached, the fluid expands sufficiently to shatter the glass bulb, allowing the sprinkler to activate and water to flow.

### Design Criteria

The TYCO Series TY-B and TY-FRB Sprinklers are intended for fire protection systems designed in accordance with the standard installation rules recognized by the applicable Listing or Approval agency, for example, UL Listing is based on the requirements of NFPA 13. Only the Style 10 or 40 Recessed Escutcheon, as applicable, is to be used for recessed installation. The Series TY-B and TY-FRB Conventional Sprinklers in pendent orientation and Vertical Sidewall Sprinklers are for non-recessed applications only.

Model	<b>-</b>	Temperature	Bulb	SPRINKLER M		AL		
K-Factor Response	Туре	Rating	Liquid Color	Stainless Steel	SMO	Titanium		
		135°F (57°C)	Orange	_				
		155°F (68°C)	Red					
	Upright	175°F (79°C	Yellow	1, 2, 3, 4		4		
	Oprigiit	200°F (93°C)	Green	1, 2, 3, 4	4			
		286°F (141°C)	Blue					
		360°F (182°C)	Mauve					
		135°F (57°C)	Orange					
TY-B 5.6		155°F (68°C)	Red	]				
1/2 in. NPT	Donatout.	175°F (79°C)	Yellow	1004		4		
Standard Response	Pendent	200°F (93°C)	Green	1, 2, 3, 4		4		
		286°F (141°C)	Blue	Ī I				
		360°F (182°C)	Mauve	]				
	Recessed Pendent <sup>a</sup> Figure 13	135°F (57°C)	Orange					
		155°F (68°C)	Red	1	NAS°			
		175°F (79°C)	Yellow	1, 2				
		200°F (93°C)	Green	1				
		286°F (141°C)	Blue	1				
		135°F (57°C)	Orange					
		155°F (68°C)	Red	1				
		175°F (79°C)	Yellow					
	Upright	200°F (93°C)	Green	1, 2, 3, 4				
		286°F (141°C)	Blue	<b>-</b>				
		360°F (182°C)	Mauve	1				
		135°F (57°C)	Orange					
ТҮ-В		155°F (68°C)	Red	1	N/A <sup>d</sup>			
8.0 3/4 in. NPT		175°F (79°C)	Yellow	T				
Standard Response	Pendent	200°F (93°C)	Green	1, 2, 4				
		286°F (141°C)	Blue	1				
		360°F (182°C)	Mauve	7				
		135°F (57°C)	Orange					
	Recessed	155°F (68°C)	Red	7				
	Pendent <sup>b</sup>	175°F (79°C)	Yellow	1, 2				
	Figure 14	200°F (93°C)	Green	7				
		286°F (141°C)	Blue	1				

- NOTES: 1. UL Listed

- C-UL LISTEG
   LPCB Approved (LPCB Ref. No. 007q/01 and 007q/02) LPCB EC Certificate of Conformity 0832-CPD-2020
   Lloyd's Register Certificate of Fire Approval SAS F060123 Lloyd's Register EC Type Examination (Module B) Certificate MED0650147 Lloyd's Register EC (Module D) Certificate of Conformity MED 0750238
- a. Installed with Style 10 (1/2 in. NPT) Recessed Escutcheon
  b. Installed with Style 40 (3/4 in. NPT) Recessed Escutcheon
  c. NAS = No Approval Status
  d. N/A = Not Available

TABLE A SERIES TY-B STANDARD RESPONSE 5.6 AND 8.0 K-FACTOR PENDENT AND UPRIGHT SPRINKLERS LABORATORY LISTINGS AND APPROVALS

### **TFP680**

### Page 4 of 16

Model	T	Temperature	Bulb			AL	
K-Factor Response	Туре	Rating	Liquid Color	Stainless Steel	SMO	Titanium	
		135°F (57°C)	Orange				
		155°F (68°C)	Red	]			
	Upright	175°F (79°C)	Yellow				
		200°F (93°C)	Green	]			
		286°F (141°C)	Blue	1004		4	
		135°F (57°C)	Orange	1, 2, 3, 4	•	4	
TY-FRB 5.6		155°F (68°C)	Red	]			
1/2 in. NPT	Pendent	175°F (79°C)	Yellow	]			
Quick Response		200°F (93°C)	Green	]			
		286°F (141°C)	Blue	]			
		135°F (57°C)	Orange		NAS°		
	Recessed Pendent <sup>a</sup> Figure 13	155°F (68°C)	Red	]			
		175°F (79°C)	Yellow	1, 2			
		200°F (93°C)	Green	]			
		286°F (141°C)	Blue	]			
	Upright	135°F (57°C)	Orange				
		155°F (68°C)	Red	]			
		175°F (79°C)	Yellow	1, 2, 3, 4			
		200°F (93°C)	Green	]			
		286°F (141°C)	Blue	]			
		135°F (57°C)	Orange				
TY-FRB 8.0		155°F (68°C)	Red	]	N/A <sup>d</sup>		
3/4 in. NPT	Pendent	175°F (79°C)	Yellow	1, 2, 3, 4			
Quick Response		200°F (93°C)	Green	]			
		286°F (141°C)	Blue	]			
		135°F (57°C)	Orange				
	Recessed	155°F (68°C)	Red	]			
	Pendent <sup>b</sup>	175°F (79°C)	Yellow	1, 2			
	Figure 14	200°F (93°C)	Green	]			
		286°F (141°C)	Blue				

- NOTES:
  1. UL Listed
  2. C-UL Listed
  3. LPCB Approved (LPCB Ref. No. 007q/01 and 007q/02)
   LPCB C Certificate of Conformity 0832-CPD-2020
  4. Lloyd's Register Certificate of Fire Approval SAS F060123
   Lloyd's Register EC Type Examination (Module B) Certificate MED0650147
   Lloyd's Register EC (Module D) Certificate of Conformity MED 0750238
- a. Installed with Style 10 (1/2 in. NPT) Recessed Escutcheon b. Installed with Style 40 (3/4 in. NPT) Recessed Escutcheon c. NAS = No Approval Status d. N/A = Not Available

TABLE B SERIES TY-FRB QUICK RESPONSE 5.6 AND 8.0 K-FACTOR PENDENT AND UPRIGHT SPRINKLERS LABORATORY LISTINGS AND APPROVALS

Model	Torre	Temperature	Bulb	Sprinkler M			
K-Factor Response	Туре	Rating	Liquid Color	Stainless Steel	SMO	Titanium	
		135°F (57°C)	Orange				
		155°F (68°C)	Red				
	Horizontal	175°F (79°C)	Yellow	3, 4	4		
	Sidewall	200°F (93°C)	Green	3, 4	2	•	
		286°F (141°C)	Blue				
		360°F (182°C)	Mauve				
		135°F (57°C)	Orange				
TY-B 5.6	Recessed	155°F (68°C)	Red				
1/2 in. NPT	Horizontal Sidewall <sup>a</sup>	175°F (79°C)	Yellow	NAS≎	NA	.S <sup>c</sup>	
Standard Response	Figure 15	200°F (93°C)	Green				
-		286°F (141°C)	Blue				
		135°F (57°C)	Orange				
		155°F (68°C)	Red		4		
	Vertical Sidewall	175°F (79°C)	Yellow				
		200°F (93°C)	Green	3, 4			
		286°F (141°C)	Blue				
		360°F (182°C)	Mauve				
		135°F (57°C)	Orange		4		
		155°F (68°C)	Red				
	Horizontal Sidewall	175°F (79°C)	Yellow	3, 4			
	Sidewall	200°F (93°C)	Green				
		286°F (141°C)	Blue				
		135°F (57°C)	Orange				
TY-FRB 5.6	Recessed	155°F (68°C)	Red		NAS		
1/2 in. NPT	Horizontal Sidewall <sup>a</sup>	175°F (79°C)	Yellow	NAS			
Quick Response	Figure 15	200°F (93°C)	Green				
		286°F (141°C)	Blue				
		135°F (57°C)	Orange				
		155°F (68°C)	Red		4		
	Vertical Sidewall	175°F (79°C)	Yellow	3,4			
	Sidewali	200°F (93°C)	Green				
		286°F (141°C)	Blue	7			

### NOTES:

- a. Installed with Style 10 (1/2 in. NPT) Recessed Escutcheon
- b. Installed with Style 40 (3/4 in. NPT) Recessed Escutcheon c. NAS = No Approval Status d. N/A = Not Available

### TABLE C

SERIES TY-B STANDARD RESPONSE AND SERIES TY-FRB QUICK RESPONSE 5.6 K-FACTOR HORIZONTAL SIDEWALL AND VERTICAL SIDEWALL SPRINKLERS LABORATORY LISTINGS AND APPROVALS

### **TFP680**

### Page 6 of 16

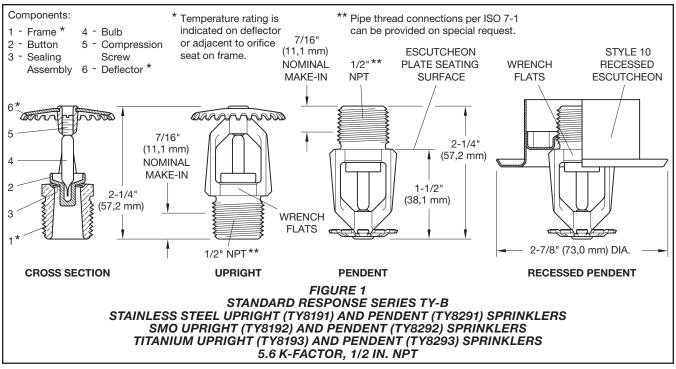
Model K-Factor		Temperature	Temperature Bulb		Sprinkler Material				
Response	Туре	Rating Color		Stainless Steel	SMO	Titanium			
		135°F (57°C)	Orange						
TY-B		155°F (68°C)	Red	]					
5.6 1/2 in. NPT	Conventional	175°F (79°C)	Yellow	]					
Standard	Upright	200°F (93°C)	Green	]					
Response		286°F (141°C)	Blue	]					
		360°F (182°C)	Mauve	3, 4	4	1			
		135°F (57°C)	Orange	]					
TY-FRB 5.6		155°F (68°C)	Red	]					
1/2 in. NPT	Conventional Upright	175°F (79°C)	Yellow	]					
Quick Response		200°F (93°C)	Green	]					
		286°F (141°C)	Blue	]					
	Conventional Upright	135°F (57°C)	Orange						
TY-B		155°F (68°C)	Red	]					
8.0 3/4 in. NPT		175°F (79°C)	Yellow	]					
Standard		200°F (93°C)	Green						
Response		286°F (141°C)	Blue	]	N/A <sup>d</sup>				
		360°F (182°C)	Mauve	4					
		135°F (57°C)	Orange						
TY-FRB 8.0		155°F (68°C)	Red						
3/4 in. NPT	Conventional Upright	175°F (79°C)	Yellow						
Quick Response		200°F (93°C)	Green	]					
		286°F (141°C)	Blue						

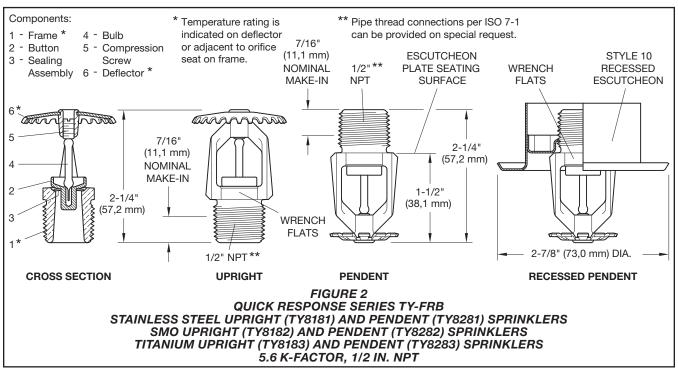
#### NOTES:

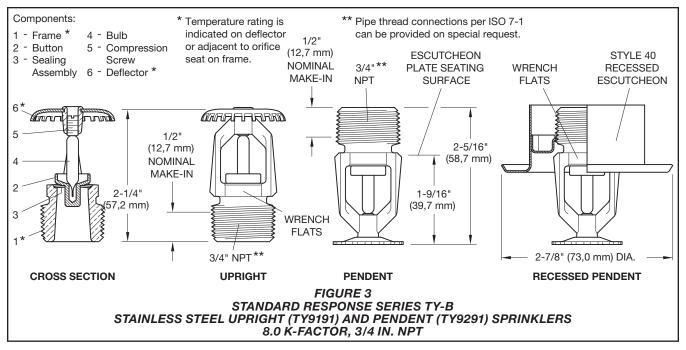
- NOTES:

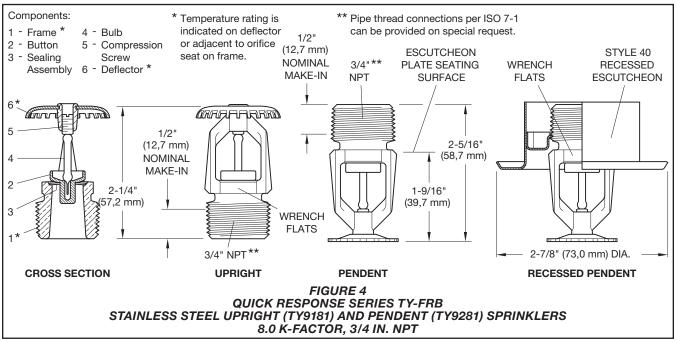
  1. UL Listed
  2. C-UL Listed
  3. LPCB Approved (LPCB Ref. No. 007q/01 & 007q/02)
  LPCB EC Certificate of Conformity 0832-CPD-2020
  4. Lloyd's Register Certificate of Fire Approval SAS F060123
  Lloyd's Register EC Type Examination (Module B) Certificate MED0650147
  Lloyd's Register EC (Module D) Certificate of Conformity MED 0750238
- a. Installed with Style 10 (1/2 in. NPT) Recessed Escutcheon
- a. Installed with Style 40 (3/4 in. NPT) Recessed Escutcheon
  c. NAS = No Approval Status
  d. N/A = Not Available

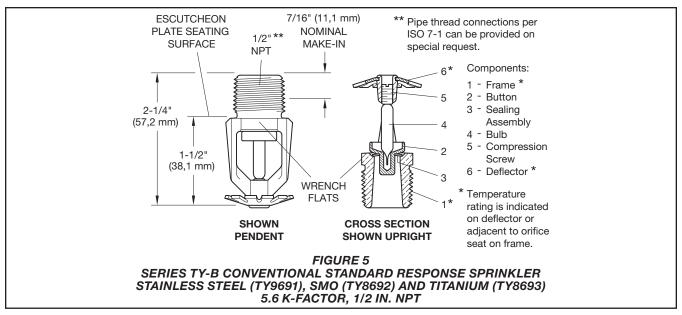
TABLE D SERIES TY-B STANDARD RESPONSE AND SERIES TY-FRB QUICK RESPONSE 5.6 AND 8.0 K-FACTOR CONVENTIONAL UPRIGHT (C/UP) SPRINKLERS LABORATORY LISTINGS AND APPROVALS

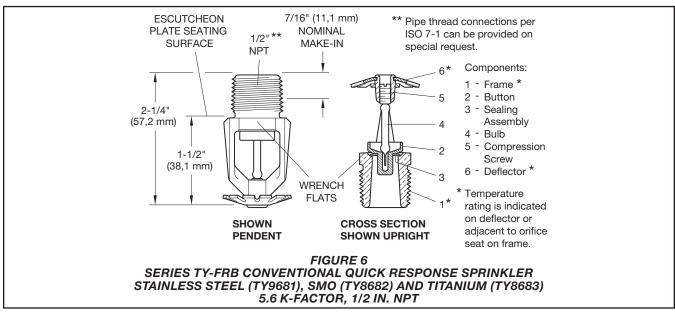


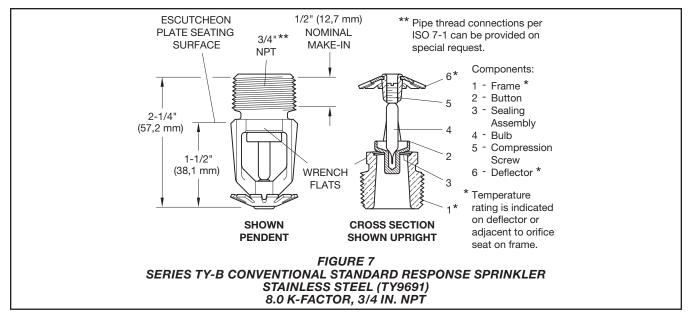


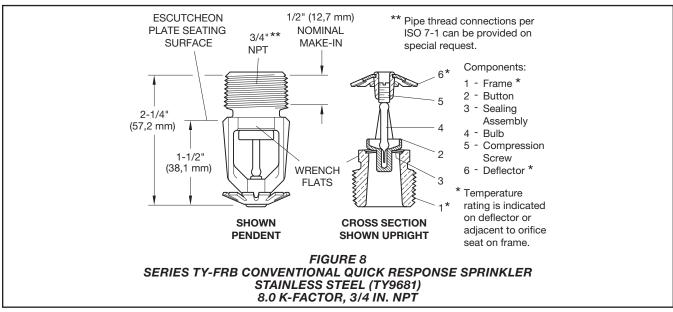


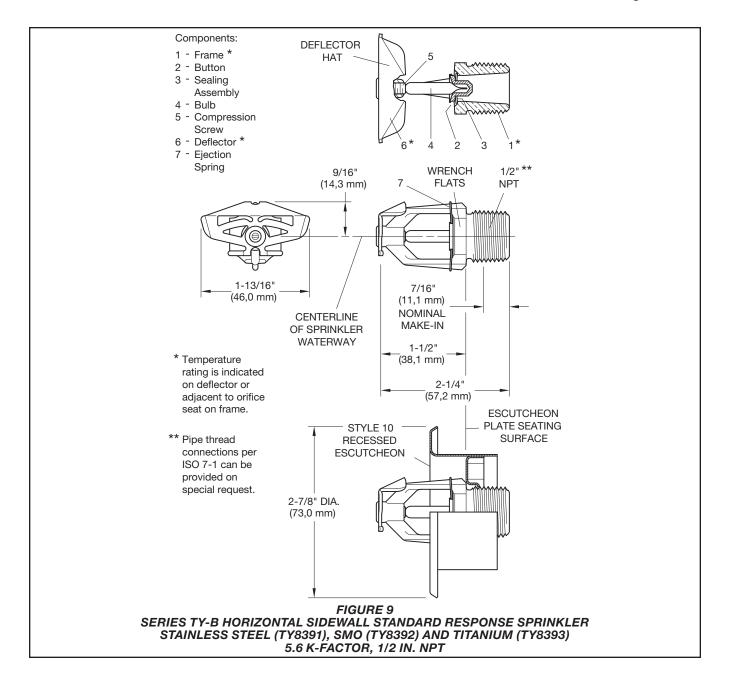


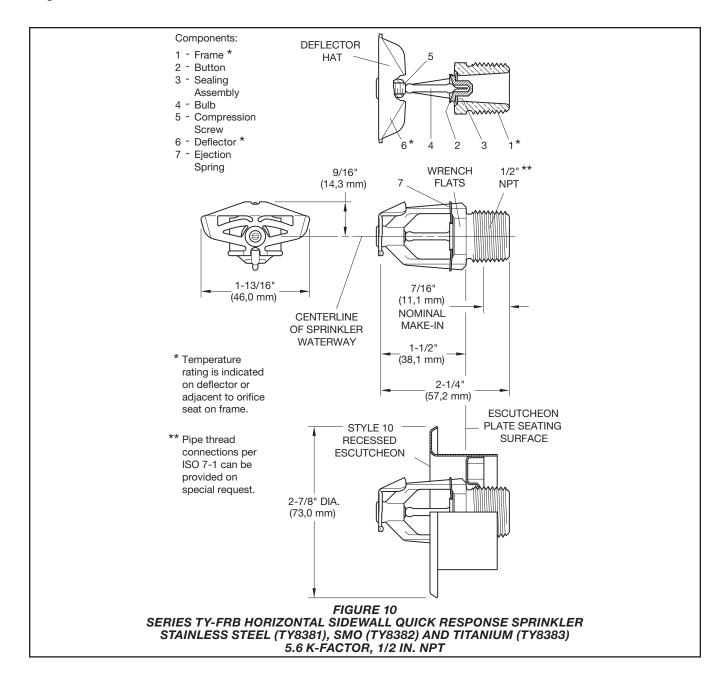


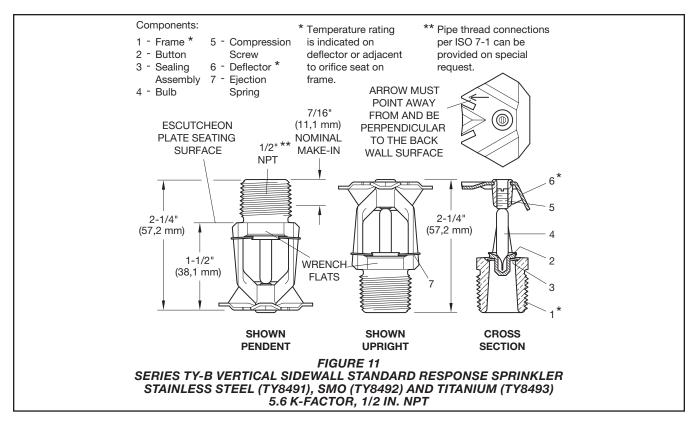


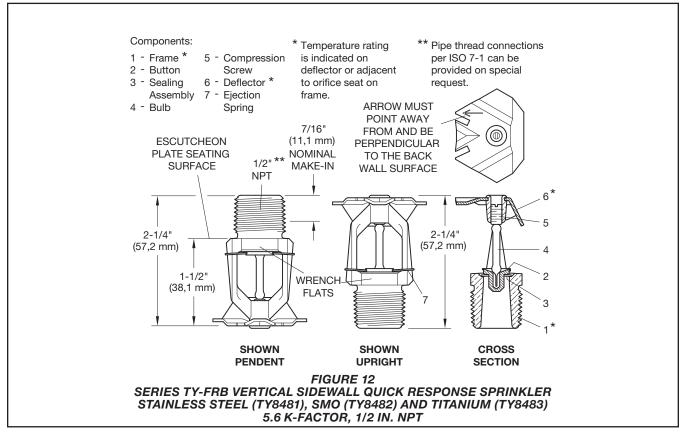


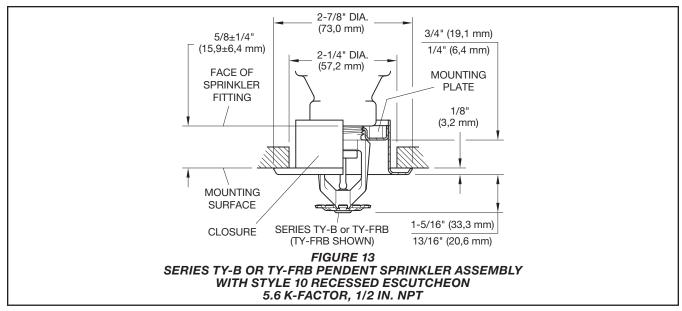


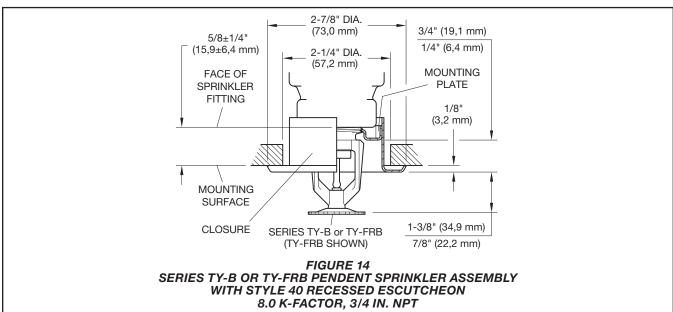












### Installation

The TYCO Series TY-B and TY-FRB sprinklers must be installed in accordance with this section.

### **General Instructions**

Do not install any bulb type sprinkler if the bulb is cracked or there is a loss of liquid from the bulb. With the sprinkler held horizontally, a small air bubble should be present. The diameter of the air bubble is approximately 1/16 in. (1,6 mm) for the 135°F (57°C) and 3/32 in. (2,4 mm) for the 360°F (182°C) temperature ratings.

A 1/2 in. NPT sprinkler joint should be obtained with a minimum to maximum torque of 7 to 14 lb-ft (9,5 to 19,0 N·m). A 3/4 in. NPT sprinkler joint should be obtained with a minimum to maximum

torque of 10 to 20 lb-ft (13,4 to 26,8 N·m). Higher levels of torque may distort the sprinkler inlet and cause leakage or impairment of the sprinkler.

Do not attempt to compensate for insufficient adjustment in the Sprinkler by under- or over-tightening the Sprinkler. Re-adjust the position of the sprinkler fitting to suit.

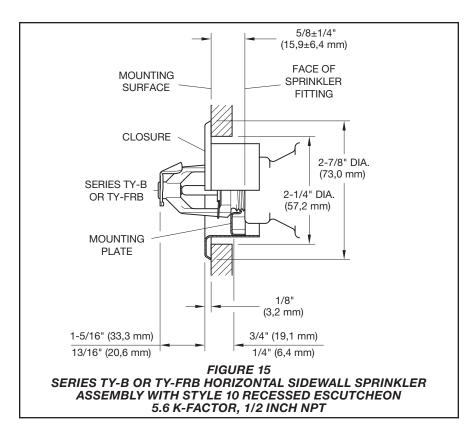
### Series TY-B and TY-FRB Upright and Pendent Sprinklers

The Series TY-B and TY-FRB Upright and Pendent Sprinklers must be installed in accordance with the following instructions:

**Step 1A.** Pendent sprinklers must be installed in the pendent position, and upright sprinklers are to be installed in the upright position.

**Step 2A.** With pipe thread sealant applied to the pipe threads, hand tighten the sprinkler into the sprinkler fitting.

**Step 3A.** Tighten the sprinkler into the sprinkler fitting using only the W-Type 6 Sprinkler Wrench (See Figure 16). With reference to Figures 1, 2, 3, and 4, the W-Type 6 Sprinkler Wrench is to be applied to the wrench flats.



## Series TY-B and TY-FRB Recessed Pendent Sprinklers

The Series TY-B and TY-FRB Recessed Pendent Sprinklers must be installed in accordance with the following instructions:

**Step 1B.** After installing the Style 10 or 40 Mounting Plate, as applicable, over the sprinkler threads and with pipe sealant applied to the pipe threads, hand tighten the sprinkler into the sprinkler fitting.

**Step 2B.** Tighten the sprinkler into the sprinkler fitting using only the W-Type 7 Recessed Sprinkler Wrench (See Figure 17). With reference to Figures 1, 2, 3, and 4 the W-Type 7 Recessed Sprinkler Wrench is to be applied to the wrench flats.

**Step 3B.** After the ceiling has been installed or the finish coat has been applied, slide on the Style 10 or 40 Closure over the sprinkler and push the Closure over the Mounting Plate until it comes in contact with the ceiling.

## Series TY-B and TY-FRB Conventional Sprinklers

The Series TY-B and TY-FRB Conventional Sprinklers must be installed in accordance with the following instructions:

**Step 1C.** With pipe thread sealant applied to the pipe threads, hand tighten the sprinkler into the sprinkler fitting.

**Step 2C.** Tighten the sprinkler into the sprinkler fitting using only the W-Type 6 Sprinkler Wrench (See Figure 16). With reference to Figures 5, 6, 7, and 8 the W-Type 6 Sprinkler Wrench is to be applied to the wrench flats.

# Series TY-B and TY-FRB Horizontal and Vertical Sidewall Sprinklers

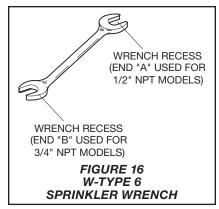
The Series TY-B and TY-FRB Horizontal and Vertical Sidewall Sprinklers must be installed in accordance with the following instructions:

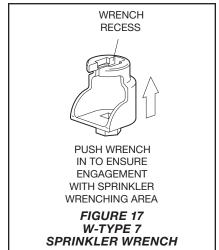
**Step 1D.** Horizontal sidewall sprinklers are to be positioned in the horizontal position with their centerline of waterway perpendicular to the back wall and parallel to the ceiling. The word "TOP" on the Deflector is to face towards the ceiling.

Vertical sidewall sprinklers are to be installed in the upright or pendent position with the arrow on the Deflector pointing away from the wall.

**Step 2D.** With pipe thread sealant applied to the pipe threads, hand tighten the sprinkler into the sprinkler fitting.

**Step 3D.** Tighten the sprinkler into the sprinkler fitting using only the W-Type 6 Sprinkler Wrench (See Figure 16). With reference to Figures 9, 10, 11, and 12 the W-Type 6 Sprinkler Wrench is to be applied to the wrench flats.





# Series TY-B and TY-FRB Recessed Horizontal Sidewall Sprinklers

The Series TY-B and TY-FRB Recessed Horizontal Sidewall Sprinklers must be installed in accordance with the following instructions:

**Step 1E.** Recessed horizontal sidewall sprinklers are to be positioned in the horizontal position with their centerline of waterway perpendicular to the back wall and parallel to the ceiling. The word "TOP" on the Deflector is to face towards the ceiling.

**Step 2E.** After installing the Style 10 Mounting Plate over the sprinkler threads and with pipe thread sealant applied to the pipe threads, hand tighten the sprinkler into the sprinkler fitting.

**Step 3E.** Tighten the sprinkler into the sprinkler fitting using only the W-Type 7 Recessed Sprinkler Wrench (See Figure 17). With reference to Figures 9 and 10 the W-Type 6 Sprinkler Wrench is to be applied to the wrench flats.

**Step 4E.** After the wall has been installed or the finish coat has been applied, slide on the Style 10 Closure over the sprinkler and push the Closure over the Mounting Plate until it comes in contact with the wall.

	P/N 57 — XXX — 0 — XXX — SUFFIX									
Г										
	Standard Response (SR)		Quick Response (QR)			Temperature Rating			Material	
57	TY-B 5.6K Upright SR	370	TY-FRB 5.6K Upright QR	13	5	135°F (57°C)	No	one	Stainless Steel	
59	0 TY-B 8.0K Upright SR	390	TY-FRB 8.0K Upright QR	15	5	155°F (68°C)	1	M	SMO**	
57	1 TY-B 5.6K Pendent SR	371	TY-FRB 5.6K Pendent QR	17	5	175°F (79°C)		Т	Titanium**	
59	1 TY-B 8.0K Pendent SR	391	TY-FRB 8.0K Pendent QR	20	0	200°F (93°C)	**5.6	K onl	у	
57	TY-B 5.6K C/UP SR	373	TY-FRB 5.6K C/UP QR	28	6	286°F (141°C)				
59	TY-B 8.0K C/UP SR	393	TY-FRB 8.0K C/UP QR	36	0	360°F (182°C)*				
57	TY-B 5.6K HSW SR	378	TY-FRB 5.6K HSW QR	* TY-	-В о	nly				
57	TY-B 5.6K VSW SR	375	TY-FRB 5.6K VSW QR							
	TABLE E SERIES TY-B AND TY-FRB SPRINKLERS ALTERNATE MATERIALS OF CONSTRUCTION									
			PART NUMBER S						-	

# Care and Maintenance

The TYCO Series TY-B and TY-FRB Sprinklers must be maintained and serviced in accordance with this section.

Before closing a fire protection system main control valve for maintenance work on the fire protection system that it controls, permission to shut down the affected fire protection system must be obtained from the proper authorities and all personnel who may be affected by this action must be notified.

The owner must assure that the sprinklers are not used for hanging of any objects; otherwise, non-operation in the event of a fire or inadvertent operation may result.

Absence of an escutcheon, which is used to cover a clearance hole, may delay the time to sprinkler operation in a fire situation.

Sprinklers that are found to be leaking or exhibiting visible signs of corrosion must be replaced.

Automatic sprinklers must never be painted, plated, coated or otherwise altered after leaving the factory. Modified sprinklers must be replaced. Sprinklers that have been exposed to corrosive products of combustion, but have not operated, should be replaced if they cannot be completely cleaned by wiping the sprinkler with a cloth or by brushing it with a soft bristle brush.

Care must be exercised to avoid damage to the sprinklers before, during, and after installation. Sprinklers damaged by dropping, striking, wrench twist/slippage, or the like, must be replaced. Also, replace any sprinkler that has a cracked bulb or that has lost liquid from its bulb. See the Installation Section for more information.

Frequent visual inspections are recommended to be initially performed for corrosion resistant sprinklers, after the installation has been completed, to verify the integrity of the corrosion resistant material of construction. Thereafter, annual inspections per NFPA 25 should suffice; however, instead of inspecting from the floor level, a random sampling of close-up visual inspections should be made, so as to better determine the exact sprinkler condition and the long term integrity of the corrosion resistant material of construction, as it may be affected by the corrosive conditions present.

The owner is responsible for the inspection, testing, and maintenance of their fire protection system and devices in compliance with this document, as well as with the applicable standards of the NFPA (for example, NFPA 25), in addition to the standards of any other authorities having jurisdiction. Contact the installing contractor or product manufacturer with any questions.

Automatic sprinkler systems should be inspected, tested, and maintained by a qualified Inspection Service in accordance with local requirements and/or national codes.

# Limited Warranty

For warranty terms and conditions, visit www.tyco-fire.com.

### Ordering Procedure

Contact your local distributor for availability. When placing an order, indicate the full product name and Part Number (P/N).

Contact your local distributor for availability. When placing an order, indicate the full product name and Part Number (P/N).

#### Sprinkler Assemblies with NPT Thread Connections

Specify: (specify SIN), (specify Standard Response or Quick Response), (specify K-factor), (specify) temperature rating, (specify Pendent Upright, C/UP, HSW, or VSW) Sprinkler with (specify type material: Stainless Steel, SMO, or Titanium), P/N (specify from Table E)

### **Recessed Escutcheon**

Specify: Style (10 or 40) Recessed Escutcheon with (specify material or finish\*), P/N (specify)

\*See Technical Data Sheet TFP770.

### Sprinkler Wrench

Specify: W-Type 6 Sprinkler Wrench, P/N 56-000-6-387

Specify: W-Type 7 Sprinkler Wrench, P/N 56-850-4-001

